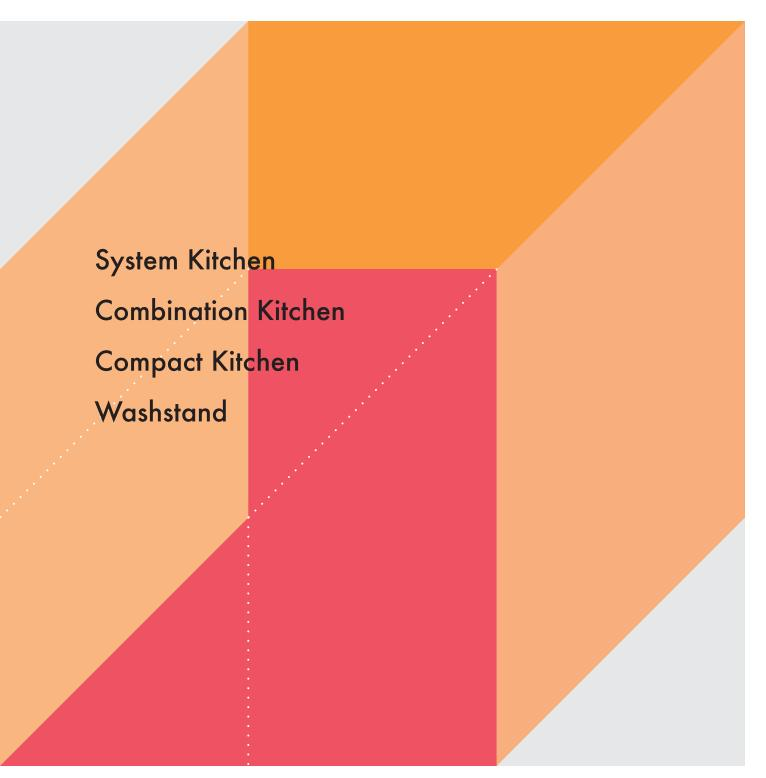

Best Selection

2018 - 2019



••• sanwa company



Grad45

Original system kitchen to enjoy the beauty of all stainless steel

"Glad45" packed with the commitment of the Sanwa Company. The entire surface is made of stainless steel, and the design is designed to eliminate the waste and highlight the upper texture of the material. The door and side panels are processed so as not to see the small part, and processing is thoroughly taken care of, so that the image is clean and thorough. Because it is all stainless steel, it is hard to generate mold and can be used cleanly. In addition, it is possible to select vibration finish as an option, or to incorporate a dishwasher from an overseas manufacturer. It is possible to realize the ideal kitchen, which is only available in the order kitchen.









Features of Glad45

There is also a wide variety of layout options such as the type that can be used for storage on the dining side, and the counter type. In addition, we were obsessed with the details, such as the large-capacity pull-out type storage that the pot and bowl can be stored neatly, the large multi-functional sink that is easy to use, etc. without partition plates.

Design that balances appearance beauty and performance. We adopt stainless steel as a whole. Despite being a high-class design, it has been finished with an emphasis on ease of use.







Stylish corner sink that craftsmanship shines. The sink is designed with sharp corners. It is finished with the outstanding skill by the craftsman who is producing the kitchen for professional use. Fastening process that you can feel the attention to detail. The high welding technology and the craftsmanship have made it possible to finish the "Clamping Process" where the small edge is not visible.

Base wood conscious of work efficiency. Workability was improved by putting the baseboard of the foot in the back a little.





Vibration finish also available as an option.

A popular vibration finish that makes small scratches and fingerprints on the surface less noticeable. Only the top board vibration, you can choose from two types of finish of the vibration both the top board and the body.



Optional imported dish washer

A high-performance dishwasher can be optionally installed to wash more than 10 dishes at a time. You can choose from 2 brands: Miele and Gagenau.





Storage

- A large-capacity drawer that can properly store cooking utensils and seasonings can be silently opened and closed using silent rails.
- 2. The wall cabinet is kept at the minimum required storage capacity, it is easy to handle, and it does not press the space as an interior.
- We use stainless steel for interior and storage shelf. While having enough storage capacity, it is a beautiful design like a mirror.



Grad45

You can choose the finish

The standard is a hairline finish, but you can choose from two options: "Vibrate only on the top" and "Vibrate both on the top and body".

Top Board




Stainless Steel Stainless Steel (Hairline Finish) (Vibration Finish)

Specification

Size: Width 1800 / 2100 / 2400 / 2550 / 2700 mm

Height 800 / 850 / 900 mm

Depth 650 / 670 / 700 / 850/900 mm Wall type, Island type, Peninsular type



Pattina Kitchen

Modern vintage taste to be the protagonist of the "Male" interior

Float kitchen suitable for vintage style space

The used wood, old bricks, boneless steel and mortar Sanwa Company's original Pattina Kitchen, which is suitable for such vintage taste spaces, was born. Calming black steel frame tightens the face material that expresses rough wood grain. The top board has enhanced luxury by using Italian large-size ceramic tiles in a luxurious manner. The distinctive material Katamari tends to be a heavy image, but it produces lightness by making it a float type that floats its feet. Even in the fashionable "Man's-style" interior, it will be solved without a sense of incongruity, and it will convey the sensibility of the people who live.











Top Board



Door Surface Material



Vintage White Vintage Grey Vintage Brown

Specification

. Size: Width 2400 / 2550 / 2700 mm

Hight 850mm / 900mm

Depth 650 mm

Type: Wall type, Island type, Peninsular type



Elevato EX

Top model kitchen designed to international standards

This is the top model that can be configured with high-grade equipment such as Gagenau dish washers, AEG IH cooking heaters, and Ariafina range hoods.





Features of Elevato EX

Gagenau's Dishwasher as an Option Set Gagenau's dishwasher, one of the world's top kitchen appliances, has been set as an option. The door panel of the equipment is, of course, coordinated with the kitchen body.

Ease of use because it is a world standard device. The top sink is a spacious size 800 mm wide and easy to use. The corners are processed with a 10 mm curved surface, and the water is excellent. Also, the arched side panel and the stainless steel top plate have a uniform thickness of 40 mm.



Body Color



Top Board



Stainless Steel Stainless Steel Artificial Marble (Hairline Finish) (Vibration Finish)

Specification Width 2400 / 2550 / 2700 mm Depth (Wall Type) 650 mm Depth (Island Type) 850 mm Depth (Peninsular Type) 850 mm



Elevato

High-grade model stuck to the details

"Elevato" is a high-end model original kitchen with attention to detail and attentiveness to those who use it. Including 6 cm thick stainless steel top plate with skilled craftsman's skill, such as drawer with excellent storage capacity, it is excellent not only for luxury but also for convenience.








6cm thick handmade top board in pursuit of beauty. Japanese craftsmen carefully finish each piece from cutting, bending, welding to polishing. The square that can not be reproduced by machine is attractive.

Pro is also highly acclaimed, jumbo sink is the skill of the master. The corner sink of 80 cm in width was asked to the craftsman who is producing a professional kitchen.



Elevato

With a drawer with excellent storage capacity, small items around the kitchen are refreshing. As well as the inner drawer which made the best use of the dead space, it equipped with a small drawer that cutlery (knife, fork, etc.) and chopsticks etc. can be put on the top plate. In addition, all drawers adopt a 45° cut clue design and Brum (Austria) silent rail, and can be opened and closed quietly and easily.

*Depending on the size, there is also a thing without a drawer on the top plate.

Body Color



White White (Mirror Surface) (Matte)

White (Wood Grain)

Black (Mirror Surface)

The thickness of the baking sheet is 40 mm for grilled stoves and 60 mm for grilled stoves. The artificial marble top plate can be set only when you select a grilled stove.

Top Board



Stainless Steel Stainless Steel Artificial Marble (Hairline Finish) (Vibration Finish)


Specification

Size: Width 2400 / 2550 / 2700 mm

Height 800 / 900 mm

Depth Wall type 650 / Peninsular type 850 mm

Type: Wall type / Peninsular type



Osso

Simplicity framed kitchen

It is an all-stainless kitchen that is configured with the neccessary minimum functions. The Simple design, which consists only frames, makes the kitchen a clean and sophisticated impression







Simple design created by straight line beauty and attention to symmetry

The simple design, made up of minimal functionality, makes the kitchen a clean and sophisticated impression. It is also attractive to be able to arrange according to the lifestyle, such as addition of a shelf board and installation of storage. Also, in addition to the stain resistant stainless steel feature, the frame kitchen's breathability and ease of cleaning make it always clean. Interior is high, and it is a kitchen that responds to the user's attention.

Specification

Size: Width 1800 / 2100 / 2400 / 2550 / 2700 mm

Height 855 mm, Depth 650 mm

Wall type / Island type / Peninsular type



Plain-K Medium

The pride of Maid in Japan, combined the skills of the artisan

Family type system kitchen in pursuit of functionality, design and cost performance

An original kitchen featuring a large pull-out capacity storage and a simple design. A wide variety of options are available, including IH cooking heaters and dishwashers, for a variety of layouts.







- Because there is no large-capacity storage divider of all slide, pots and bowls can be stored clearly. It is a pull-out type that can be easily taken out the stored items in the back.
- Production of high-quality and multifunctional sink stainless steel top plate and sink. One solid 48 years of experience and history tell a certain quality. It is an easy-to-use multifunction sink with a wide 730 mm. Because it is with a basket, detergent can be stored properly.
- We keep open angle. Wall cabinet adopts bounce type.
 The door uses Bulm (Austria) bounce hinges that can be stopped at any angle.

Features of Plain-K Medium

We were also particular about the details, such as the large-capacity pull-out storage where the partition plate was eliminated and the pots and bowls could be stored neatly and the large multifunctional sink that was easy to use.



2



3

Top Board



Stainless Steel Artificial Marble (Hairline Finish)

Door Surface Material



White (Matte)

Specification

Size: Width: 1800 / 2100 / 2400 / 2550 / 2700 mm

Height: 800 / 850 / 900 mm

Depth: Wall type, island / Peninsular type back panel 650 mm, Wall type high-back 700 mm Island / Peninsular type type with rear storage

900 mm

Type: Wall type / Island type / Peninsular type /

High-back wall type



Sceglie

Kitchen birth that can draw space like oneself by combination of stainless steel × wood grain

"Sceglie" has condensed the attractiveness of Sanwa Company's original system kitchen, including sophisticated design, fun to choose from, and coordination. The combination of sharp stainless steel and sober wood grain is impressive. All five color variations, including smoky and low chroma, aged wood grain patterns, can be coordinated with Sanwa Company fixtures and flooring. The design was meticulously detailed, such as eliminating the handles so that the doors would be beautiful. We also offer a variety of options and cupboards of the same design. Look and use, please create the kitchen space you want.





Features of Sceglie

The combination of stainless steel and wood is attractive "Sceglie". Surface material variations are available in all five colors to match interior trends.







The appearance that balanced stainless steel and warm wood grain balanced combination. The color of the facing also changes the impression, and it harmonizes with a wide range of interior tastes.

Stainless baseboard tightens feet. The baseboard of the foot adopts a stylish stainless steel hairline. Match the wood grain to give a calm and firm impression. Easy-to-use sink that can wash large pots easily. A user-friendly curved design sink with a width of 730 mm and a loose size, with pockets for storing sponges and detergents.



Storage

We adopt silent rail for large capacity drawer storing. The large-capacity drawer with a large pot can easily be pulled out to the front, so it is convenient to look over to the back. We adopt high-grade silent rail which closes quietly and do not mind opening and closing sound.

Plenty of storage for the dining side. Convenient storage is also available on the dining side of the opposite kitchen. You can neatly store your favorite dishes. Because it is finished with wood grain furniture, it is familiar with living and dining.



Top Board

You can choose from two types of worktops: stainless steel hairline finish and soft marbled artificial marble.

Stainless Steel



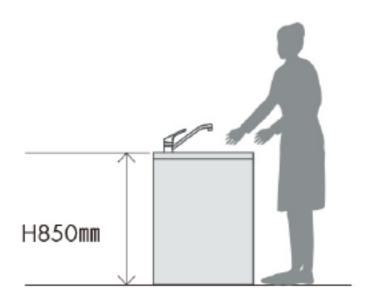
Artificial Marble

- * When using artificial marble for the top plate, stainless steel on the side changes to the same material as the door.
- * If artificial marble is used for the top plate, the thickness of the worktop will be 14 mm to 10 mm.

Work Top Height

Worktop height can be changed to H900 mm. Please check the price for the price.

* You can not change the height other than the above.



Top Board



Stainless Steel Artificial Marble

Door Surface Material



Specification

Size: Width 1800 (without setting of dishwasher) / 2100 / 2400 / 2550 / 700 mm

Hight 850 / 900mm

Depth Wall type, island / Peninsula type back panel 650 mm Island / Peninsula type dining side storage available 900 mm

Type: Wall type / Island type / Peninsular type



Kubire Kitchen

Both clean design and full storage capacity

A simple kitchen with all the details

The design accent is the "Kubire" between the white artificial marble worktop and the cabinet. Tighten the impression of the entire kitchen. Please choose your favorite color from 5 colors. The drawers are push-open type, so even if your hands are blocked during cooking, you can open and close easily by pressing on the knees. In addition, the storage space is also important part is also excellent storage capacity.







Kubire Design

We accented the white artificial marble top plate with a 30mm high line between the cabinet. By the constriction, the top plate is finished in a floating design. The color of the constriction part prepares yellow / orange / blue / gray / white five colors. You can choose according to the space.

Clean design

Doors with large allocations are handleless. I finished in a design that was conscious of the straight line and clean.







All-slide drawer excellent in storage capacity

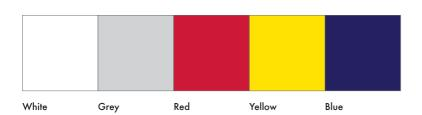
The drawer that can be used to the baseboard part is a surprisingly large capacity. In addition, all drawers are push-open type and can be easily opened using the knee even when the hand is blocked.

Stylish sink

A sink with 1mm thick stainless steel with a sense of luxury pressed into a highly square design.



Kubire Part



Specification

Size: Width 1800 (without setting of dishwasher) / 2100 / 2400 / 2550 / 2700 mm

Hight 850 / 900mm

Depth Wall type, island / Peninsula type back panel 650 mm Island / Peninsula type dining side storage available 900 mm

Type: Wall type / Island type / Peninsular type



Q.D.Haan

Combination of value kitchen

Features of Q.D.Haan

In Kyoto, we call it "Okudon". Kuh Dhan uses "Okudon" as its source, and recalls the old and nostalgic sectional kitchen. The combination of cabinets can make up a kitchen from 1650 to 2100 mm. Open door types and drawer types are available to meet the ease of use required by each individual.





Features of Q.D.Haan



- Simple sync does not choose how to use.
 The faucet hole was placed on the center line of the sink to make it easy to use.
- 2. A stainless steel L-shaped cover is attached to the gap between the stove and sink to prevent the entry of dirt and water.
 - *The gap between the stove and workbench will be the same finish
- 3. Simple stainless steel handle improves usability and design.





Specification

- Stove stand
 - Width 600 × Depth 595 × Height 890 mm (highback height 220 mm)
- Sink Width 1050 / 2
 - Width $\,$ 1050 / 200 / 1500 × Depth 595 × Height 890 mm (highback height 40 mm)
- Cooking table
 Width 150 / 300 × Depth 595 × Height 890 mm (highback height 40 mm)
- Hanging cabinet
 - Width $\,$ 300 / 450 / 600 / 750 / 900 x Depth 345 x Height 515 mm
- * Incombustible hanging cabinet Width 300 \cdot 450 \times Depth 345 \times Height 515 mm




Sency

Steel compact kitchen with impressive metal texture and thin look

Now you can choose the finish of the worktop.

In addition to the standard hairline finish, the worktop now has an option for a high-quality vibration finish, with small scratches and fingerprints on the surface less noticeable.





Features of Sency

"Sency" that makes full use of the texture of metal such as steel and stainless steel. By thinning the worktop and sides to the limit, a simple, sharp and sophisticated design is realized. The cabinet that has been embossed-painted has a high-quality matte feeling and is processed so that the dirt is less noticeable.



Choice of color, size and price

You can choose from 2 colors of chic, sober black and gentle white. There are three types of W1500, which can be used comfortably, from a minimum size W900 combining a sink and an IH heating device (one bottle), W1200 with a large sink and cooking space.

Color



White Black

Worktop




Stainless Steel Stainless Steel (Hairline Finish) (Vibration Finish)

Specification

Size: Body: Width 900 / 1200 / 1500 × Depth 600 × Cabinet height 400 mm

(Installation height 850 mm)

Type: Wall mounted



Plain-K Petit

Highly popular compact kitchen in a one-room or two-family home

More devices to choose from are renewed

In response to customer needs, we integrated and renewed the popular plain K compact kitchen series. The simple design remains the same, with more options for faucets and heating devices. You can choose the required specifications according to the application, such as a second kitchen or office in a two-family home. Of course, the price is reasonable, combining the functionality with attention to detail in clean white.





Features of Plain-K Petit













- 1. The incombustible wall cabinet is full of capacity.
- 2. The silent cabinet is standard on the base cabinet.
- 3. The door upper clue is a simple shape without a handle.
- 4. A kitchen knife made of resin that is resistant to contamination. (standard equipment)
- 5. A accessory case is standard equipment on the stove side.
- 6. Base wood with stainless steel hairline finish.

Door Material Surface



Specification

. Width 900, 1200, 1500 and 1800 mm

Height 850 mm Depth 600 mm

White



Compact Kitchen 430

Good Design Award Winning Popular Model

Form that imaged box. Imagine a box of stainless steel, eliminate the handles that would give rise to a sense of unevenness, and pursue a simple design. It is a stainless steel kitchen that has won the Good Design Award for "Minimal Style" that has been designed to eliminate waste to the limit. It is easy to get familiar with the background, and the layout and layout can be expanded.





Features of Compact Kitchen 430

"Compact Kitchen 430" is an original compact kitchen that meets all of the appearance, functionality, and price that we planned and designed. We perform design processing by the craftsman's hand even in small areas, and offer quality over price. It is a kitchen that can meet all needs such as designer's apartment, senior apartment, and second kitchen.



Compact but abundant storage capacity. I was particular about the drawers that can be pulled out completely and used effectively, and detailed places such as a kitchen knife. Furthermore, the thickness of the main body is made thinner by manufacturing with sheet metal, and it was made to be able to secure the maximum storage capacity. In addition to being compact, it also has practicality that storage capacity is satisfactory.



All stainless steel. The material used is stainless steel that is resistant to rust, smell and dirt and easy to maintain. Above all, we adopted SUS430 No. 4 (a type of stainless steel) often used in the kitchen and so on. Because the magnet is attached to the specification, you can produce your favorite cooking space with recipes and memo stand. Also, since no harmful substances such as formaldehyde are generated at all, you can use it with confidence. Furthermore, because it is all stainless steel, it has high recyclability and is environmentally friendly.



Surface Material



Specification

Width 900 / 1200 / 1500 mm Depth 600 / 750 mm

Height 850 mm



Float Kitchen 430

All stainless kitchen that realized the fine commitment

The design compact kitchen has been finished to look light even in all stainless steel by giving the impression that it floated from the floor so fitly. As we are particular about not only design but also drawer storage and the capacity, usability is convenient.



Features of Float Kitchen 430

Stainless kitchen with enhanced design.

The waste was removed to the limit, and it was finished in the design which pursued a sense of luxury more based on popular "Compact Kitchen 430" with a clean design. Of course the design is a kitchen that combines practicality.









Create a sense of luxury with legs for the interior

In order not to feel the weight of the stainless steel, with the legs to float the whole, produced a sense of freedom. The legs are for interior furniture. The support legs are cut out of aluminum, and the spiral groove has a sense of luxury.

*Since the height adjustment function is not included, please install on a smooth surface. Especially in the island type, the influence of the installation surface is strong, so please be careful.

There are two floor-fixing legs to prevent tipping on the island. (* 1) Remove the bottom plate under the drawer and fix it to the floor with a screw. (* 2)

You can pull out all the way with a quick pull-out.

It is designed so that you can take out the inside without getting squatting and take out the back one. Furthermore, we adopted the silent rail which does not mind the sound of opening and closing. In addition, in order to make it easy to pull it out, it is folded in diagonally to make it easy for your fingers to catch.



Surface Material



Specification

Width 900 / 1200 / 1500 mm
Depth 600 / 750 mm
Height 850 mm (legs: 150 mm)

Stainless Steel 30



Minimorous

Simple design of everything for free in the rental housing and second kitchen

A stainless compact kitchen that is extremely simple. Of course, as a studio or second kitchen, it is also popular in the designer's apartment. You can use your own space at your feet to create your own space, and you can adjust the hight so you can use it in a wheelchair.









Features of Minimorous

Realize free space in your feet

Because there are no feet at your feet, you can place large coffins and boxes that will not fit in a typical kitchen.

It can be used as a storage space, and can also do housework while sitting with a chair. Usability is endlessly extended depending on the idea.

A spacious, easy-to-use sink

Stainless steel processing expert craftsman is a handmade kitchen carefully manufactured one by one.

It features a spacious sink for easy cleaning of dishes.

Features of Minimorous

I cut the small part diagonally and cut the small part diagonally so that the impression clear top board looks thin, and I made the impression that it was clean and clear.

You can also use a thin sink to expand your foot space and sit and work in your chair.



You can use it smoothly even while sitting on a wheelchair by adopting a kitchen foot through which can be used in wheelchairs and a shallow sink.

Surface Material




Specification

Width 750 / 900 / 1200 / 1500 mm

Depth 500, 600 mm

Stainless Steel



Rettangoro

Minimal kitchen that combines functionality and elegance

The attractive form is novel form that changes the image of conventional kitchen. A compact kitchen that pursues an extremely simple design using high-quality white artificial marble that gives a stylish and clean impression.





Charateristics of Rettangoro

The attractive form is a novel form that changes the image of a conventional kitchen. We have pursued a very simple design using white artificial marble that gives a stylish and clean impression.



- 2. The matte texture of the artificial marble with low gloss gives an elegant impression on the space.
- The one-piece molded sink has a seamless design, so it is hard to get dirty. Pure form harmonizes with modern interior.





Top Board



Specification

Size: Width 900 / 1200 × Depth 450 mm

Type: Wall mounted

Cotone



"Ultra-small" kitchen with design and materials

Easy-to-use open door type ultra-small kitchen "Cotone". The white and stainless two-tone two-tone color gives a bright impression "Cotone" is finished with a dap resin mirror-painted surface that is also used for high-quality furniture. While it is a masterpiece of craftsmanship with a focus on design and materials, it is also an attractive price.



Ultra-small kitchen to create free space

- 1. Cotone 750
- 2. Cotone Cabinet
- 3. Cotone Sink







Durable surface finish

Dap resin used on the surface of cabinets is used for high-grade furniture etc. and has a very high surface hardness, high functionality with excellent contamination resistance, abrasion resistance, heat resistance, water resistance and electrical insulation. It is a material. Also, because it does not contain Holm Aldecht, it is an environmentally friendly material.



Surface Material



Specification

- \bullet Cotone 750 (left sink): W750 / 900 × H850 × D450 mm
- Cotone 750 (right sink): W750 / 900 × H850 × D450 mm
- Cotone Cabinet (left hand): W450 × H850 × D450 mm
- Cotone Cabinet (right hand): W450 × H850 × D450 mm
- Cotone Sink (left hand): W450 × H850 × D450 mm
- Cotone Sink (right hand): W450 × H850 × D450 mm





All stainless steel "Miniature" kitchen

"Vano" is an easy-to-use sliding door type ultra-small stainless steel kitchen. Stainless steel is finished by skilled craftsmen in a long-established factory with over 50 years of processing. While it is a masterpiece of craftsmanship with a focus on design and materials, it is also an attractive price.

Ultra-small kitchen to create free space

- 1. Vano 750
- 2. Vano Cabinet
- 3. Vano Sink





Stylish all stainless

The stylish all stainless steel ultra-compact kitchen can be installed anywhere. The square corner sink is made by a stainless steel artisan and emphasizes its sharp design.

Surface Material



Specification

- Vano 750 (left sink): W750 / 900 × H850 × D450 mm
- Vano 750 (right sink): W750 / 900 × H850 × D450 mm
- Vano Cabinet (left hand): W450 × H850 × D450 mm
- Vano Cabinet (right hand): W450 × H850 × D450 mm
- Vano Sink (left hand): W450 × H850 × D450 mm Vano Sink (right hand): W450 × H850 × D450 mm

Classico



Smart design mini kitchen ideal for rentalp roperties

Keeping the reasonable price of a general mini-kitchen, the handle in the storage section at the bottom of the kitchen has been omitted to make it stylish. The color is white with a sense of cleanliness. A wide variety of sizes and heating equipment is available, so you can use it regardless of whether it is new construction or renovation.









We use the high-quality stainless steel to create an upscale texture.

Features of Classico

The hanging cupboard set at the top of the sink is easy to use at a height that can be easily reached to the upper stage. In addition, there is a switch of a ventilation fan and lighting in the lower part of the hanging cabinet, and the door is blinded so it does not spoil the design.

Door Surface Material



White (Matte) White (Glossy)

Specification

Size: Width 900 / 1050 / 1200 / 1500 mm × Depth 500 mm ×

Height 1900 mm

Type: Wall mounted

Bony




A mini kitchen that is extremely simple with only the minimum required framework

By opening the lower storage of the kitchen counter, it was possible to put anything freely. It is only the minimum necessary framework. It is a mini kitchen that removes waste to the limit and is extremely simple.









The piping cover of the same color can be removed from the front and doubles as an inspection opening. By opening the lower storage of the counter, a small refrigerator or oven toaster can also be stored!

Features of Bony

The aluminum shelf not only can store glasses and seasonings, but also has a convenient hook that can be hung on a mug or cloth. Under the shelf is a ventilation fan and a down light round rocker switch.

Door Surface Material

Specification

Size: Width 900 / 1200 / 1500 mm \times Depth 500 mm \times Height 1900 mm

Type: Wall mounted



Affiliato

Pursuing simple modern Kitchen like interior furniture

Sticky steel mini kitchen

The name "Affilato" has the meaning of "Sharp" in Italian. As the name implies, the end of the door and worktop is finished in a sharp design with a 45 degree fastening. Also, except for the worktop, all steel is embossed to achieve an upscale texture. There is no other mini-kitchen that is particular about materials and details so far.





 Sharp design with top plate, side panel, ceiling panel and door held at 45 degrees.



2. Since the flip-up type hanging door is adopted, the door does not get in the way and it can be put in and out easily.



 Beautiful sink carefully finished one by one by craftsman who makes kitchen for business.

Characteristics of Affiliato





4. 1-hole IH cooking heater is equipped as standard.



 Indirect lighting installed at the foot of the kitchen creates a spacious space.

Door Surface Material



White Black

Top Board



Stainless Steel

Specification

Size: Width 900 / 1200 x Depth 520 mm x Height 1900 mm

Type: Wall mounted



Fine Kitchen

Delicate and sharp framed kitchen

It is a compact kitchen recommended for designer's apartment and second kitchen. A novel design composed of thin frames keeps the space open. We adopted a matte textured artificial marble for the wrktop and added a sense of grade.







"Fine Kitchen" recommended for designers mansion and second kitchen. The novel design is made up of a thin frame, you can keep the open space. In addition to the clean look, the worktop features matte matte artificial marble and a grade feel. The light and sharp impression frame design is a kitchen that fits any space.

Choice of color and size

The frame color can be selected from delicate white of impression and black of modern impression, and shelf or drawer storage can be selected from white, black, natural and dark colors.

Choose from a minimal sized W900 or W1200 with a large sink and cooking area.

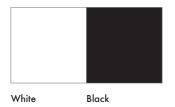




Top Board



Frame



Shelf / Storage (Drawer)



Specification

Size: Width 900 / 1200 × Depth 550 mm × Height 850 mm

Type: Wall with peninsular



Estico

Bring out a new look of melamine with minimal design

Estico was developed focusing on "Melamine", which has spread as a durable material. Using melamine all the way to the door, top plate and side panel, the minimal design brings out the new charm of popular materials.



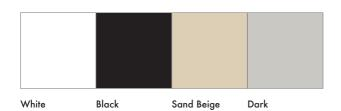




Estico's Feature

Melamine has been popularized as a durable material since around 1950. Focusing on this melamine, the compact kitchen developed is "Estico". I used melamine for everything from the door to the table top to the side panels. Furthermore, the minimal design brings out the new charm of popular materials. The name is derived from the Italian "Estetico (aesthetic)". A refined and beautiful appearance enhances the atmosphere of the space. It is recommended for a particular living space such as designer's apartment.

Color



Specification

- Body
 Width 900 / 1200 mm × Depth 600 mm × Height 850 mm
 Type: Wall type, island type, peninsula type
- Wall Cabinet
 Width 450 / 750 mm x Depth 450 mm x Height 400 mm



Estico Vanity

Enjoy the minimalistic appeal of melamine in a washroom space

The same concept washstand has been added to Estico. All melamine is used for the door, top plate and side panel and minimal design without waste produces stylish washroom space.





Washroom created by focusing on the material called melamine

A new washstand with the same concept has been added to Estico . All melamine is used to the door, top plate and side panel. The joints are beautifully finished without showing the mouth by using the technique of "Fastening" butting at 45° diagonally. In addition, the drawer is a slide type that can be opened by holding hands, and it is further cleaned by eliminating the handle. Minimal design with no waste creates a stylish washroom space. Enjoy the kitchen and wash basin and the complete coordination.

Features of Estico Vanity

- The clue part also uses the technique of "Fastening" for a clean design.
- It is easy to take out the storage of the slide type that you open by putting your hand on it, and it is fully contained.





1 2

Sand Beige


Color Variations

The bowl is painted on stainless steel and coordinated with the same color as the facing material.



Specification
Width 600 / 750mm × Depth 550 mm × Height 820 mm

Smokey Grey



Plain-V

Minimal design all-in-one wash basin

Simple concept "Plain-V". Mixing faucet that hot water and water can be used by easy operation, mirror box of plenty storing is set.





New color black appears to enhance modern impression

A new color black has appeared on the all-in-one wash basin "Plain-V" set with a faucet, mirror box, and drainage device. Tighten the washroom and enhance the modern impression. While claiming a presence as part of the interior, the color is also familiar to home appliances and furniture, to reduce the gloss to match the overall feeling of the cabinet.

Features of Plain-V

- Mirror Box
 The simple and sophisticated mirror box is excellent in storage capacity.
- 2. Deep bowl integrated top plate.
 Seamless, easy-to-use artificial marble top plate pursues sharpness.
- Single lever mixing faucet not tired, easy to use design. It can be changed to a shower faucet as an option.
- Stainless steel baseboard is made of water resistant stainless steel and produces high quality accents.



Cabinet Variation








Open Door
Open door type easy to arrange
Open door type with a high degree of freedom
in the storage space inside. Layouts can be
made using commercially available racks.

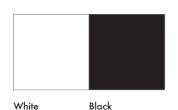






Drawer
Easy to pull out type
The two upper and lower drawers have a simple
design without handles. You can hang your
hand and pull it out easily.

Door Surface Material Top Board





Specification

Width $600 / 750 / 900 / 1200 \times Depth 550 \, mm \times Height 750 \, mm$

 * The height of the cabinet can be changed to 800 mm as an option.



Plain-V Upright

An all-in-one wash basin

I named the upright piano a motif. The high-back Plain-V is popular for its ease of use. The deep sinks and shower faucets, which were requested by designers and architects, have been adopted.



Features of Plain-V Upright

- 1. The depth of the highback rise is 7 cm. You can place a cup or hand soap.
- Deep type bowl integrated top plate.
 A matte artificial marble top plate with a sense of cleanliness. There is no gap because it is integrally formed, cleaning is easy.
- Shower mixing faucet As a standard feature, a convenient shower mixing faucet can be switched to foam water.
- 4. The simple and sophisticated mirror box is excellent in storage capacity.







New color black that creates an impression one rank higher

A highback washstand that rises along the wall, named after the upright piano motif. The easy-to-use deep sink and shower faucet are popular with families with a large number of people. New color black is also compatible with black appliances and furniture. Finish in the wash space one rank higher.

Cabinet Variation







Open Door
Open door type easy to arrange
Open door type with a high degree of freedom
in the storage space inside. Layouts can be made
using commercially available racks.







Drawer
Easy to pull out type
The two upper and lower drawers have a simple
design without handles. You can hang your hand
and pull it out easily.

Door Surface Material Top Board





Specification

Width $600 / 750 / 900 / 1200 \times$ Depth $550 \text{ mm} \times$ Height 955 mm (Cabinet 755 mm + High back 200 mm)

* The height of the cabinet can be changed to 805 mm as an option.



Fine

Washstand with an impressive thin and light frame

The washstand "Fine" designed with a thin frame gives a light and sharp impression even in a small space and makes the space feel expansive. There is also a mirror with the same frame design as the washstand, so you can enjoy a coordinated look.












Washstand











Features of Fine

Fine

- 1. Design that gives the frame a light and sharp impression. You can hang towels on the front frame.
- 2. The sleek bowled basin has a classy design with every detail.
- 3. Slide rail with drawer push open. The drawer opens by simply pressing the front plate. Knock down system that can be easily assembled
- 4. "Fine" is a knockdown product that can be easily assembled on site. We also consider loading and storage areas in a compact package. Assemble the frame, fix it on the wall, attach the storage (shelf) and the top, and you're done. It has a simple shape but secures its strength.

Cabinet Variation

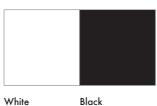
- with shelf
- with storage



Top Board








Black

Shelf / Storage



Specification

Width 600 / 750 / 900 mm x Depth 500 mm x Height 800 mm



Pattina Vanity

We express vintage feeling with wooden tone × steel leg

An unprecedented modern vintage taste sink, "Pattina Vanity". It was made up of wood grain facing, black frame and artificial marble overbowl according to the kitchen "Pattina Kitchen" in the same series.





Wood grain facing and black frame, artificial marble overbowl

An unprecedented modern vintage taste sink is now available. According to the kitchen "Pattina Kitchen" of the same series, it was composed of a rough wood grain surface material, a sober black steel frame and an artificial marble overbowl. The design emphasizes the texture with simplicity in mind, and also considers the beauty of details such as the fit of the corner. In addition, because it is a float type that floats from the floor, I do not feel a sense of pressure on the space. Even in the water, please enjoy creating a space full of your own vintage feeling.

Features of Pattina Vanity

A top board that produces a sense of unity by matching the face material and the pattern. The wash bowl was committed to reducing the roundness of the corners. The push-pull open type drawer is a convenient drawer for storing toiletries. Opening and closing is also smooth.






Door Surface Material



Width 600 / 750 / 900 mm × Depth 550 mm × Height 800 / 850 mm

Specification



Lato

Your favorite washroom is completed at a price that is easy to reach

The design is as simple and refined as it has a square wash bowl integrated with the top plate and door that has been pushed open without a handle. Recommended for singles, designer apartment for DINK etc.



Design that there is a refined impression in a simple

Easy to buy products with high design. "Lato" was born by pursuing the origin of such Sanwa Company again. The design is as simple and refined as it has a square wash bowl integrated with the top plate and a door that has been pushed open without a handle. Recommended for singles, designer apartment for DINKS etc. We also offer color pattern variations and mirrors of the cabinet to meet the user's attention.

The artificial marble top plate and bowl are integrated and are excellent in cleanability.





Coordination with fixtures and flooring is possible

Wood-grained facing materials can be coordinated with the Sanwa Company's fixtures and flooring and a sense of unity.

- White
- Specular White
- White Oak
- Black Walnut

Door Surface Material



Specification
Width 600 / 750mm × Depth 500 mm × Height 800 mm



Celevy

Special vanity with luxury natural stone

It is a luxury vanity with a natural stone counter centered on custom made. A mirror-finished cabinet complements the natural texture of the natural stone. For the stone material, we select "Bianco Carrara" which is a pure white and gray striped pattern, and "Sanxi black" which has low water absorption and high hardness. You can reproduce the wonderful sanitary you saw at a hotel abroad at your home.





You can choose from "Bianco Carrara "marble with beautiful striped patterns and "Yamanishi Black" granite with a high-class feel.

Features of Celevy



The doors and cabinets have a high-quality mirror finish. We create high quality space with natural stone.



Deep bowl that can be used enough is made of strong pottery. With pop-up function, you can collect water.



It uses a slide rail with a soft-close function, which is used for drawers in system kitchens. Just gently press it to close it slowly and quietly.

Door Surface Material



White (Mirror) Black (Mirror)

Top Board



Bianco Carrara Yamanishi Black

Specification

Width 750 / 900 / 1200 mm \times Depth 600 mm \times Height 800 mm



Kubire Vanity

Color the washroom space with a Kubire accent color

A wash basin with an impressive "Kubire Color" applied between the top plate finished in white and the cabinet. The artificial marble wash bowl features an elegant line that includes sleek curves and sharp straight lines. In addition, since it is an integral type, there is no seam and maintenance is easy. You can also enjoy coordination with "Kubile Kitchen". The drawers are push-open with no handles, so they can be easily opened and closed with your knees even if your hands are wet. The storage type is hard to pull out of the dead space type, so it can be stored up to the kick part, so it fits in more than it looks.







Features of Kubire Vanity

A 30 mm high line between the white artificial marble bowl and the cabinet was accented. By the constriction, it is finished in the design that the top board floated. There are 5 colors of yellow / orange / blue / gray / white in the black part. You can choose according to the space.





Elegantly Designed Bowl

Elegant lines including sleek curves and sharp straight lines.

Osamu Osamu

Push-open type storage enough to enter the full part of the storage capacity can be used to part.

Door Material Top Board Kubire Part White Artificial Marble White Grey Orange Yellow Blue

Specification
Width 750 / W900 / 200 mm x Depth 550 mm x Height 800 mm

Lindo II



Beautiful form by integral molding made of pottery

The two upper and lower drawers are easy to use and have excellent storage capacity. The handleless door familiar with the hand is Brum (Austria) 's silent rail. Therefore I do not mind the opening and closing sound. Furthermore, since it is integral molding made of ceramics, cleaning is also easy. The faucet was set with the popular Linea mixing faucet. Coordination with the medicine cabinet is recommended.
















Features of Lindo II

- An earthenware counter bowl that is strong and dirty. Maintenance is very easy because it is a one-piece molding.
- 2. A large capacity storage is possible with a 2-stage drawer. Bulky things will fit more and more.
- 3. The faucet Callan is a mixed faucet. Because it is a single lever type, temperature and water discharge can be adjusted with one hand.
- 4. We plated the rubber stopper. Hair catcher prevents pipe clogging.
- The 150 mm high legs are machined out of aluminum. I designed the dressing table like furniture.
- **6.** The clue portion of the drawer is a special shape that combines beauty and practicality.

Body & Side Door Material





Specification

Width 750 mm \times Depth 455 mm \times Height 802 mm (Inside, stand up: 2 mm) *Because the counter is made of pottery, width and depth are \pm 5 mm, height \pm 2 mm errors occur.

Plain-V Mini



45 x 45 cm minimum wash basin ideal for studio planning

It is a mini-basin ideal for locations with limited space, such as studio apartments. Because it is a size that does not matter where it is placed, it is possible to provide a compact but independent washbasin.



Space saving so much with a Plain-V Mini

The "Plane-V Mini" is a compact washstand with a width of 450 mm, so it can be installed in 60% of the space required for a conventional 750 mm wide wash stand, creating a freely usable space. It can also be used as a second unit for applications such as washing immediately after waking up and brushing teeth before going to bed, even in bedrooms, corridors and other places other than washrooms.







- 1. Easy-to-use design that does not get tired of faucets. It can be changed to a shower faucet as an option.
- 2. The metal eyelet is removable and has a small hair catcher.
- 3. Artificial marble top plate is pursuing the sharpness in the bowl and integrated.
- 4. We produce high-quality accent with base wood stainless steel.

Door Surface Material

White Dark Brown Light Brown

Top Board



Specification

Width 450 mm \times Depth 450 mm \times Height 750 mm

* The height of the cabinet can be changed to 800 mm as an option . (White only)



For a high quality washroom in the Hotel Like

A new color has appeared in Hotel Vanity

A new color cafe wood appears in the "Hotel Vanity" that creates a high-quality washroom like a hotel. The color that shines wood grain, while making you feel the warmth of the tree, can produce a modern washroom that is not too natural. Color is also available in white and dark dark wood that match any space.





Features of Hotel Vanity

"Hotel Vanity" is manufactured at a domestic factory that handles high-end furniture. It is finished in the wash basin where the genuine elegance is felt even in the simple design. By concealing the inside of the storage with a door like one sheet, a clean washroom space. It is also attractive to be combined with various wash bowls handled by the Sanwa Company.



Door Surface Material



Top Board



Specification

Width 750 / 900 / 1200 mm Depth 550 mm

Depth 550 mm Height 690 mm

Tropica



Set of Asian resort wash basin and popular wash bowl

New colors have appeared in Tropica

A new color cafe wood has appeared on the "Tropica", an image of the furniture and fittings of an Asian resort hotel. The grain is emphasized and the resort feel is further enhanced. The color is also available in white and dark.





A wash basin featuring a drawer lattice with a sense of Asian resort The door of the lattice of the image of the Asian resort hotel characteristic



Adopt silent rail


The rail is equipped with Brum's silent rail, which is also used in high-end kitchen drawers, etc., and it can be closed gently and gently just by tapping lightly.

Door Surface Material



Specification

- Tropica + Carvey / Tropica + Carissa
 Width 750 / 900 mm × Depth 500 mm × Height 840 mm
- Tropica + SUS Carissa / Tropica + Licio
 Width 750 / 900 mm × Depth 500 mm × Height 820 mm



Fine Counter

A light and sharp design wash basin on which you can place your favorite bowl

Now you can choose the finish of the worktop.

Fine Counter was born from the design. We prepared only a wash basin so that you could set your favourite bowl.





Light and sharp frame design

"Fine Counter" was born from the same design concept as "Fine Counter". We prepared only a wash basin so that you could set your favorite bowl. Composed of a thin frame of 12mm x 25mm, it is a design that brings about the spread to the washroom space. The bar on the front can also be used as a towel rack, with functionality in mind.

Knock down method that can be easily assembled

"Fine Counter" is a knockdown product that can be easily assembled on site. We also consider loading and storage areas in a compact package. Assemble the frame, fix it on the wall, attach the storage (shelf) and the top, and you're done. It has a simple shape but secures its strength.



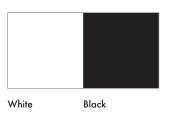
Cabinet Variation

- with shelf
- with storage

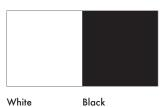




Top Board



Frame



Shelf / Storage



Specification

Size: Width 600 / 750 / 900 mm × Depth 500 mm × Height 650 mm

Type: Shelf, storage (drawer)

Contact

The Selective Co.,Ltd.

274 Soi Baromrajchonnee 6, Baromrajchonnee Rd., Bangbumrue, Bangplad, Bangkok 10700 Thailand

Mobile +66(86) 666 0096 Tel +66(2) 513 4933

Email info.selective@gmail.com

